Interim Report First 6 Months 2023/24

Conference Call on May 8, 2024





Executive summary of first 6 months 2023/24

Operating EBT 6M 2023/24 of

€ 243 million (PY: € 239 million 1)

Operating ROCE

10.0 % (PY: 14.1 %)

Net cash flow

€ 5 million (PY: € 19 million)

Confirmed forecast range for FY 2023/24

€ 380–480 million op. EBT

Aurubis' positive development continued in the second guarter 2023/24

Operating EBT positively influenced by increased TC/RCs for concentrates, a higher metal result, a significant rise in the Aurubis copper premium coupled with ongoing high demand for wire rod and lower energy costs, counteracted by decreased sulfuric acid revenues, lower income from refining charges, and higher costs.

Prior-year figures restated due to the financial impact of the criminal activities

Strong operating performance at our smelter in Hamburg

ROCE (rolling EBIT last four quarters) reduced because of the negative closing quarter of the previous year and ongoing investment activity

Net cash flow low due to high payments for the build-up of inventories in preparation for the shutdown in Hamburg



We are confirming our forecast of € 380–480 million operating EBT for 2023/24

Aurubis with positive results development after 6 months of FY 2023/24

(operating)		6M 2023/24	6M 2022/23	Change vs. prior year
Revenues	€m	8,249	8,784	-6 %
Gross profit	€m	876	787	11 %
EBITDA	€m	338	331	2 %
EBIT	€m	240	234	3 %
EBT	€m	243	239	2 %
Consolidated net income	€m	195	189	3 %
Operating ROCE (operating EBIT last 4 quarters)	(%)	10.0	14.1	- 1

Prior-year figures restated.

Market conditions in first HY 2023/24

Trend in significant market prices and refining charges

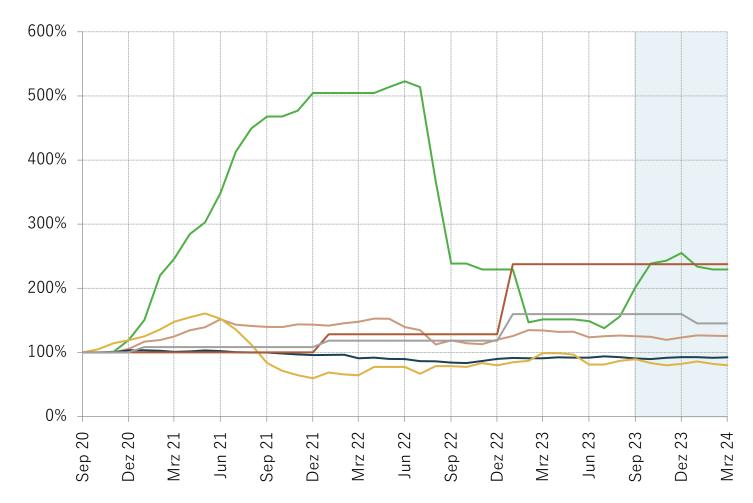






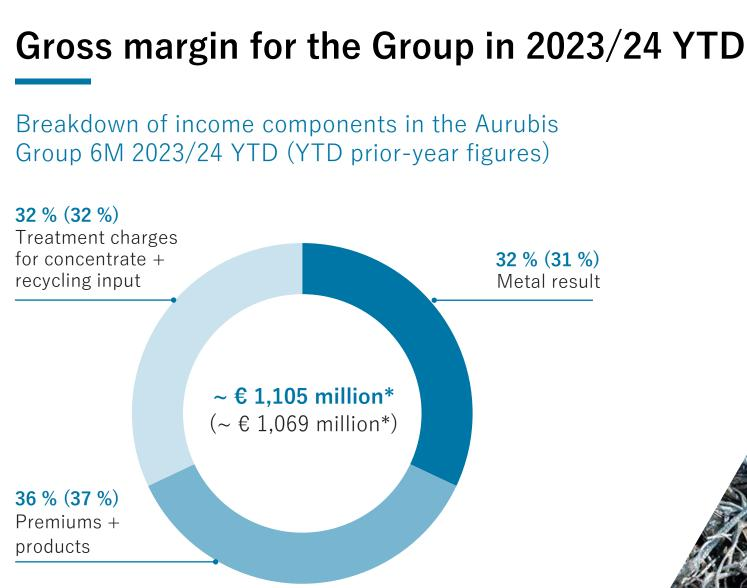






100 % = Sept. 2020

- —Sulfuric acid price (spot CFR Brazil)
- Copper price (settlement)
- —Exchange rate (US\$/€)
- European refining charges for copper scrap no. 2
- Copper premium
- —TC/RCs for copper concentrates (contract)



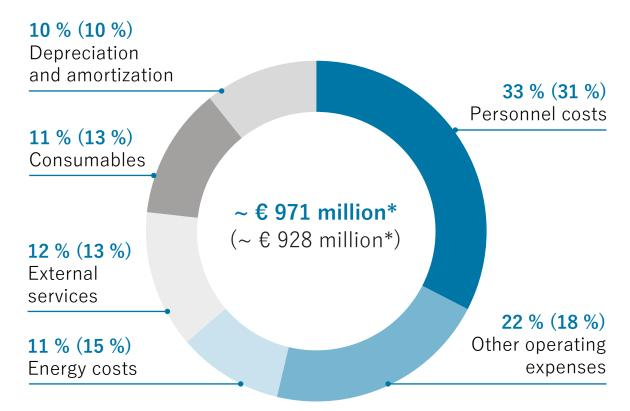
Prior-year figures restated.




^{*} Gross margin = Total of earnings components metal result, treatment and refining charges for concentrate + recycling input, and premiums + products

Overview of Group costs further decrease in energy costs

Overview of cost/expense positions 6M 2023/24 YTD (YTD prior-year figures)

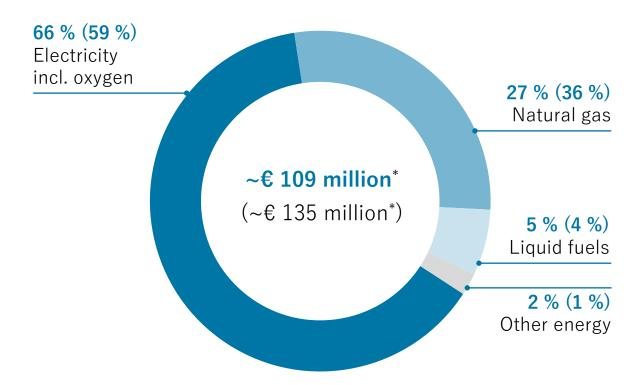




Prior-year figures restated.
* Figures adjusted by energy compensations and hedging transactions

Significantly lower energy costs in the first HY

Breakdown of energy costs 6M 2023/24 (YTD prior-year figures)



Key influencing factors for reduction of energy costs in 6M 2023/24:

- Active energy management/hedging transactions
- Indirect CO₂ compensation (annual payment)
- Lower commodity prices for electricity and natural gas

^{*} Figures adjusted by energy compensations and hedging transactions

Aurubis' financial position enables our growth strategy

		6M 2023/24	6M 2022/23	Target
ROCE ¹	%	10.0	14.1 ³	15.0
Equity ratio (equity / total assets)	%	54.2	56.6	> 40.0
Debt coverage ²		0.2	-0.2	< 3.0
Additional KPIs		6M 2023/24	6M 2022/23	
Capital expenditure	€m	317	179	
Capital employed (balance sheet date)	€m	3,683	3,176	
Net cash flow	€m	5	19	

¹ Rolling EBIT last 4 quarters.

² Net financial liabilities/rolling EBITDA last 4 quarters.

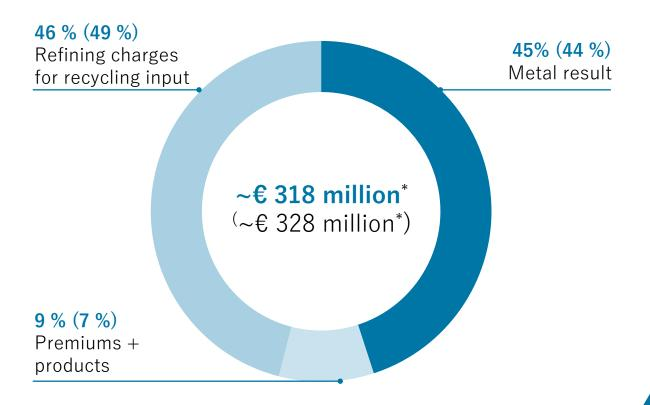
³ Prior-year figures restated.

Multimetal Recycling segment

Operating results		6M 2023/24	6M 2022/23
EBIT	€m	72	102
EBT	€m	75	103
ROCE ¹	%	10.3	15.5
Quantities			
Copper scrap / blister copper	mt	144	173
Other recycling materials	mt	267	268
Cathodes	mt	253	263

¹ Rolling EBIT last 4 quarters.

Breakdown of income components in MMR segment 6M 2023/24 YTD (YTD prior-year figures)

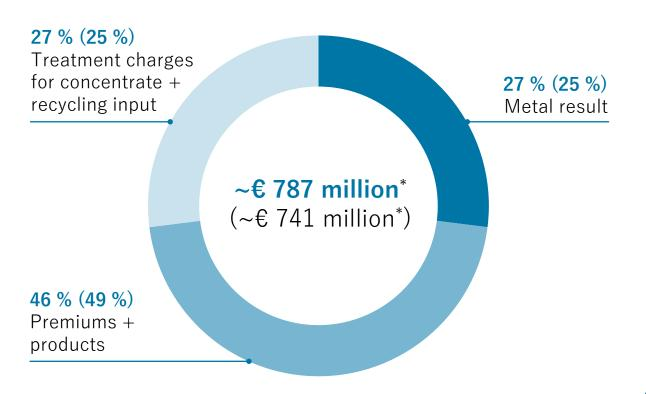


^{*} Gross margin = Total of earnings components metal result, refining charges for recycling input, and premiums + products

Custom Smelting & Products segment

Operating results		6M 2023/24	6M 2022/23
EBIT	€m	234	168
EBT	€m	235	171
ROCE ¹	%	14.2	17.2
Quantities			
Concentrates	mt	1,291	1,262
Copper scrap / blister copper	mt	105	101
Sulfuric acid	mt	1,191	1,183
Cathodes	mt	304	305
Rod	mt	446	445
Shapes	mt	84	95
Flat rolled products and specialty wire	mt	62	67

Breakdown of income components in CSP segment 6M 2023/24 YTD (YTD prior-year figures)



^{*} Gross margin = Total of earnings components metal result, treatment and refining charges for concentrate + recycling input, and premiums + products

¹ Rolling EBIT last 4 quarters. Prior-year figures restated.

Market outlook for 2023/24

nd for our wire rod to remain at the high level of the previous FY. Demand for olled products will remain subdued.
US\$ 228/t (2023: US\$ 228/t) for 2024.
ng demand on the market for sulfuric acid and current positive developments in sales expect the revenue situation to develop less favorably than in FY 2023/24.
a subdued European supply situation for recycling materials due to intensified Asia and reduced industrial residues. The diversified supplier network buffers shortages. The secondary smelters are already largely supplied into Q4 of FY
reduced but sufficient concentrate supply for Aurubis from the mining side thanks to urcing strategy with the global mining industry. already well supplied into Q4 of CY 2024.

Aurubis / Analyst Conference Call on May 8, 2024


FY 2023/24 guidance

Our forecast range

Operating **EBT**between € 380 million
and € 480 million

Operating ROCE between 10 % and 14 %

	Operating EBT in € million	Operating ROCE in %
Group	380–480	10–14
Multimetal Recycling	60–120	5–9
Custom Smelting & Products	410–470	19–23



Strategic investments and EBITDA impact to increase substantially

Short term

Currently approved

Strategic capex ~€ 1.7 billion approved

Key projects for the 3 strategic pillars – Secure & Strengthen Core Business (i.e., CRH & PM refinery), Pursue Growth Options (Aurubis Richmond), and Sustainability (i.e., PV park & Industrial Heat)

EBITDA impact over next 3 to 5 years ramping up to ~€ 260 million p.a., of which ~€ 170 million from Aurubis Richmond

Medium term

Medium-term planning

Additional strategic capex is included in the medium-term planning and projects are developed along the project stage gates

Additional EBITDA potential identified mainly in the modular recycling system, battery recycling, and further expansion of Aurubis Richmond

Long term
Until 2030

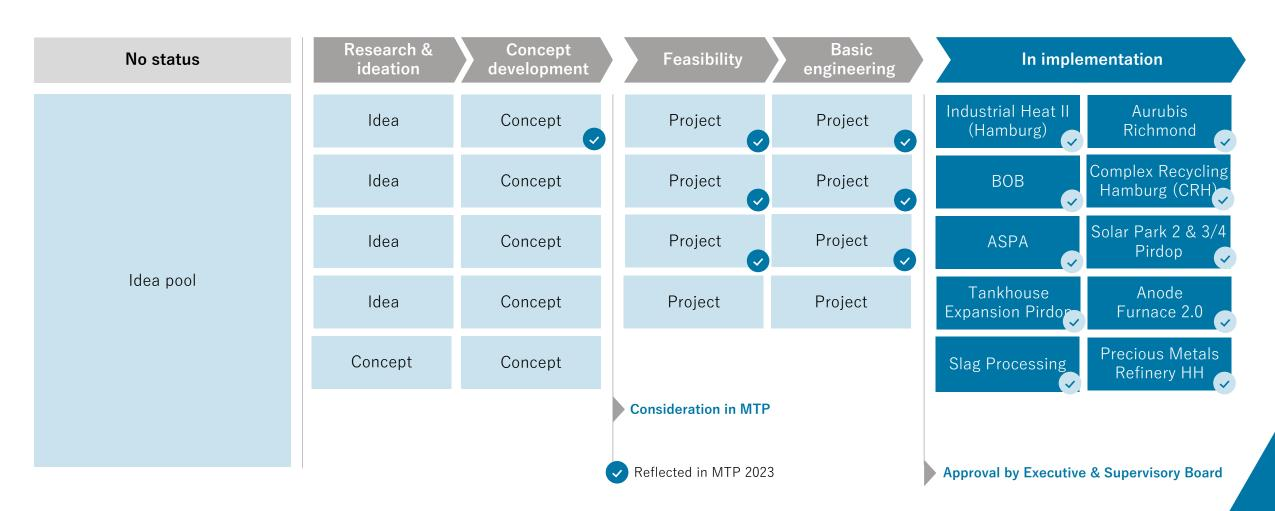
Ambition and scale of our long-term growth and project plans remain at a high level

All capex projects are subject to a sustainability assessment (especially CO₂ contribution)

All strategic investments create valuable synergies with our existing processes and positively impact our op. ROCE target

Strong pipeline features advanced projects included in medium-term planning, plus wealth of nascent concepts to drive sustainable growth

Strategic projects from development to implementation



Timeline of strategic projects in implementation

Timeline for the commissioning of our strategic projects

2024

2025

2026

- Bleed treatment Olen Beerse (BOB) (BE Olen)
- Industrial Heat II (DE Hamburg)
- Aurubis Richmond Module 1 (US Georgia)
- Advanced Sludge Processing by Aurubis (ASPA) (BE Beerse)
- Solar Park 2&3 (BG Pirdop)
- Anode Furnace 2.0 (DE Hamburg)

- Solar Park 4 (BG Pirdop)
- CRH (DE Hamburg)
- Aurubis Richmond Module 2 (US Georgia)

- Tankhouse Expansion (BG Pirdop)
- Precious Metals Refinery (DE Hamburg)
- Slag Processing(BG Pirdop)

Aurubis / Analyst Conference Call on May 8, 2024

Pursue growth options Aurubis Richmond makes further visible progress



Secure and strengthen core business: Investments in the Hamburg site

Financial impacts

- Timeframe: May–July 2024
- Capex: approx. € 235 million in FY 2023/24
 - Maintenance € 95 million
 - H2-ready anode furnace around € 40 million
 - Industrial heat system around € 100 million
- EBT effect: approx. € -44 million in Q3 2023/24

Key facts

Description: major maintenance and investments that can only take place during a shutdown include boiler repair, industrial heat expansion, installation of H2-ready anode furnaces, and brick lining of the furnace; during the project ~250 maintenance and repair activities will take place, projects and optimizations that will allow the primary asset to return to a 3-year maintenance cycle.



Aurubis expands Germany's largest industrial heat system and makes anode furnaces H2-ready




Investments in the Pirdop site:
Strategic investments and baseline investments

Financial impacts

- Capex: approx. € 400 million in FY 2023/24
 - Tankhouse expansion € 120 million
 - Groundbreaking for PV modules 2 & 3 + expansion announcement for PV module 4
 - Optimization of slag processing at Aurubis Bulgarian site
 - Baseline investments
- Strategic investments: approx. 60 % of € 400 million

Baseline investments

Description: deploying 460 high-efficiency motors in the Bulgarian plant, replacing transformers, and installing state-of-the-art lighting technology. Further investments in a number of infrastructure projects and a company fleet of train cars to transport copper concentrates from the Port of Burgas to Pirdop.



Start of tankhouse and solar park expansion



Financial calendar

- Q3 2023/24

Annual Report 2023/24

Annual General Meeting

August 5, 2024

December 5, 2024

April 3, 2025 (preliminary)



Interim Report First 6 Months 2023/24

Conference Call on May 8, 2024





Your IR contacts



VP Investor Relations, **Corporate Communications** +49 40 7883-3178

a.seidler@aurubis.com



Head of **Investor Relations** +49 40 7883-2379

e.brinkmann@aurubis.com



Senior Manager **Investor Relations** +49 40 7883-3179

f.vonoertzen@aurubis.com

Overview of restated operating EBT Q1-Q4 2022/23 relevant only at Group and CSP level

- New findings have resulted from the investigation into and clarification of the criminal activities against Aurubis.
- We now assume that the negative impact of the criminal acts took effect at the start of the 2023 calendar year specifically.
- As a result, operating and IFRS results from Q2 2022/23 onwards have been restated in keeping with IAS 8.
- Restatement only applies to CSP segment and Group level
- The estimate of the impact is based on the special inventory as at August 31, 2023, the inventory as at the September 30, 2023 reporting date, and the additional analyses that we have carried out to date.
- According to best estimates, it is assumed that the financial impact on operating EBT as at the March 31, 2023 reporting date and the following quarters should have been as follows:

(operating in €m)	3M 2022/23	6M 2022/23	9M 2022/23	12M 2022/23
Aurubis Group				
EBT before restatement	125	291	406	-
Restatement	0	-52	-149	-169
EBT restated	125	239	257	349
CSP segment				
EBT before restatement	108	223	322	-
Restatement	0	-52	-149	-169
EBT restated	108	171	173	253

Scheduled shutdowns in the next 3 years



	FY 2023/24		FY 2024/25		FY 2025/26		
Smelter maintenance Hamburg	May/July 2024	~44					
Anode furnace Hamburg					May/June 2026	~6	
Smelter maintenance Pirdop			Apr/June 2025	~24			
KRS Lünen	May 2024	~10	May 2025	~10	May 2026	~10	
Anode furnace Lünen	Nov/Dec 2023	~6	Nov/Dec 2024	~7	Nov/Dec 2025	~7	

Aurubis at a glance

Based in Hamburg, Aurubis AG develops its leading market position with a responsible approach to the environment, people and resources



The company's main expertise is in optimally processing concentrates and recycling raw materials with complex qualities

Metallurgical know-how, state-of-the-art plant facilities, and extraordinarily high environmental standards for the sector make Aurubis an attractive partner for raw material suppliers



The company, which was founded in 1866 as Norddeutsche Affinerie AG, is listed in the MDAX and produces more than 1 million t of copper cathodes and various copper products from them with around 7,200 employees worldwide



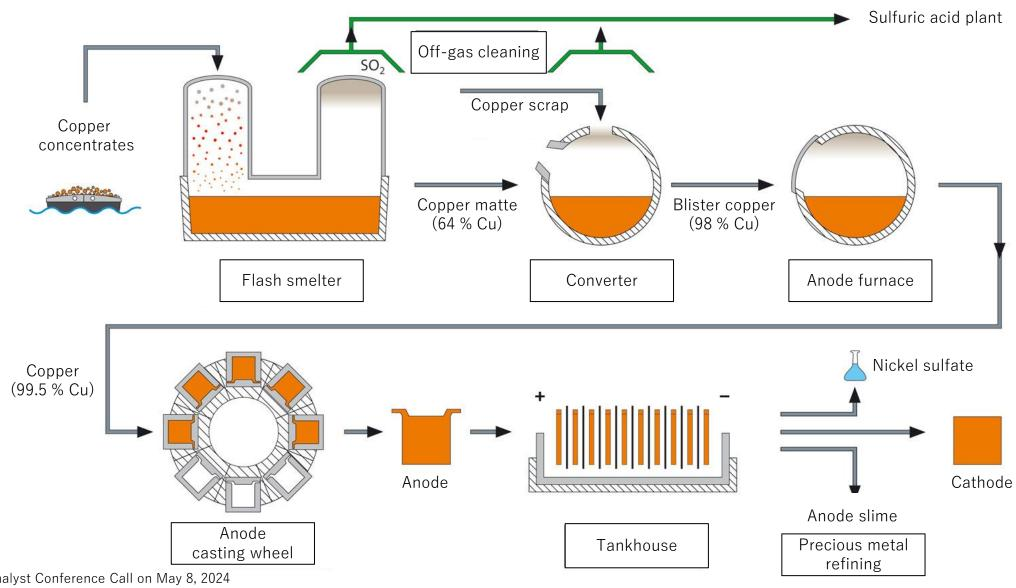


The Group is active in more than 20 countries and has production sites concentrated in Europe and North America



Aurubis is one of the world's leading producers of cathodes, rod and flat rolled copper products

Primary copper production process



Disclaimer

Forward-looking statements

This document contains forward-looking statements that involve risks and uncertainties, including statements about Aurubis' plans, objectives, expectations and intentions. Readers are cautioned that forward-looking statements include known and unknown risks and are subject to significant business, economic and competitive uncertainties and contingencies, many of which are beyond the control of Aurubis. Should one or more of these risks, uncertainties or contingencies materialize, or should any underlying assumptions prove incorrect, actual results could vary materially from those anticipated, expected, estimated or projected.